



Semiconductor Industry Overview



Some Deceleration in Demand Post Covid-19

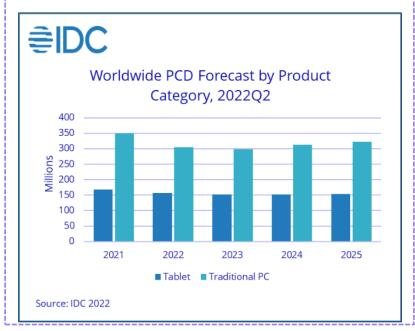
€IDC

PC Slowdown Will Drain Shipments Through 2023: IDC

BY SHANE SNIDER ▶

SEPTEMBER 01, 2022, 03:53 PM EDT

Research firm shows drop in expected shipments for personal computers and tablets through at least 2023, but sales will stay stronger than pre-pandemic numbers – for now, at least. 'Overall, this report is not a surprise, and we're confident we can manage through it,' one partner says.







Qualcomm warns of slowdown in smartphone chip sales and its stock slides

IV MIKE WHEATL

Smartphone chip company Qualcomm Inc. is trading lower today after it issued a forecast for its fisc fourth quarter that fell short of Wall Street's expectations.

STAMFORD, Conn., October 10, 2022

Gartner Says Worldwide PC Shipments Declined 19.5% in Third Quarter of 2022

PC Market Experiences Steepest Decline in Over Two Decades

Worldwide PC shipments totaled 68 million units in the third quarter of 2022, a 19.5% decrease from the third quarter of 2021, according to preliminary results by Gartner, Inc. This is the steepest market decline since Gartner began tracking the PC market in the mid-1990s and the fourth consecutive quarter of year-over-year decline.



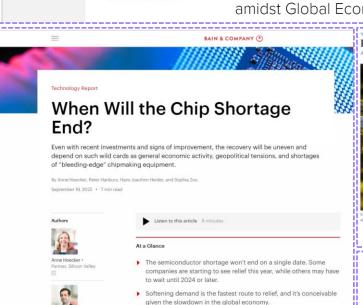
Sources: Gartner, IDC, TechCrunch, Canalys, Silicon Angle

- 1. https://www.gartner.com/en/newsroom/press-releases/2022-10-10-gartner-says-worldwide-pc-shipments-declined-19-percent-in-third-quarter-of-2022
- 2. https://techcrunch.com/2022/07/28/smartphone-sales-drop-sharply-in-china/
- 3. https://siliconangle.com/2022/07/27/qualcomm-warns-slowdown-smartphone-chip-sales-stock-slides/
- 4. https://www.gsmarena.com/canalys_global_smartphone_shipments_declined_by_9_in_q3_2022-news-56201.php
- 5. https://www.idc.com/getdoc.jsp?containerId=prUS49809922#:~:text=NEEDHAM%2C%20Mass.%2C%20October%2027,Worldwide%20Quarterly%20Mobile%20Phone%20Tracker.

Global Supply Shortages Easing



Worldwide Semiconductor Revenue to Grow 13.7%, but Supply Chain Remains Selectively Challenging amidst Global Economic Volatility, according to IDC

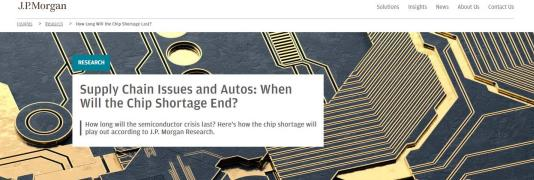


The Chip Shortage Isn't Over Quite Yet

By Ian King August 19, 2022 at 6:45 AM EDT



For Chip Makers, the Flip From Shortage to Glut Intensifies Jaguar Land Rover cuts output at UK factories due to chip shortage



Supply chain issues are widespread and prevalent, with the ongoing chip shortage causing reverberations across many sectors. Among those most affected is the auto industry, where chip shortages are holding up production and denting sales.

Semiconductors or chips are a crucial element in the manufacturing of consumer electronics such as smartphones, cameras and computers. In cars, they are needed for everything from entertainment systems to power steering. For the auto industry, the supply crunch and shortage of chips has forced car manufacturers to cut production and delivery targets and has led to a

In this supply chain spotlight, J.P. Morgan Research explores how the current chip shortage is impacting automakers, the "perfect storm" that is causing it and what the path forward might look like for the auto and auto parts industries.

When Will the Chip Shortage End?

More chips will become available in the second half of 2022 and the shortage is nearing the end according to J.P. Morgan Research. However, available chips may not be the right type to satisfy all demand. Volkswagen believes that semiconductor supply is unlikely to meet auto industry demand until 2024.



"We're going to get a lot more semiconductor capacity in the second half of 2022 we're nearing the end of the supply crunch. However, capacity still needs to be qualified for use in the automotive industry. Can the right matching occur between available supply and correct qualification? This is the difficulty that remains.'

Sandeep Deshpande, Head of European Technology Research, J.P. Morgan

- Sources: IDC, Bain & Company, JP Morgan, Wall Street Journal, BBC. 1. https://www.bain.com/insights/chip-shortage-end-tech-report-2022/
- 2.https://www.idc.com/getdoc.jsp?containerld=prAP49266822

 Leading companies are designing their products to increase resilience, systematically assessing risks, investing in value chain

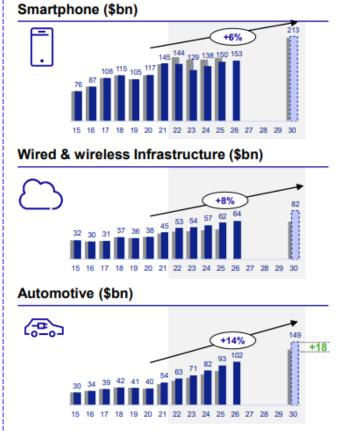
3.https://www.bbc.com/news/business-63756079

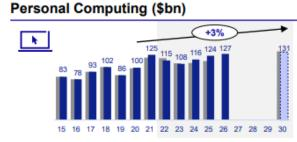
- 4. https://www.jpmorgan.com/insights/research/supply-chain-chip-shortage
- 5. https://www.wsi.com/articles/chip-makers-cut-costs-as-demand-slump-supplants-pandemics-chip-shortage-11667560050
- 6. https://www.bloomberg.com/news/newsletters/2022-08-19/the-chip-shortage-isn-t-over-guite-yet

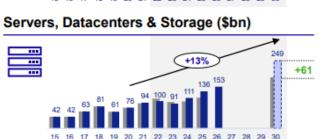
Sources of Future Demand Growth

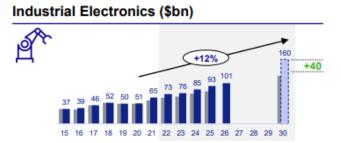
Semi end markets expected to grow 9% through 2030

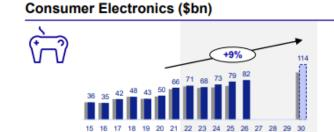
All markets contributing; Datacenter, Automotive and Industrial expected to outperform

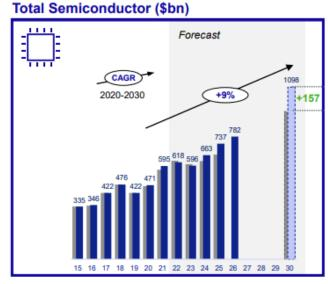












Source: Historical data: Gartner. Outlook: Gartner 3Q22 Forecast (Sep22, 2022) for years '22-'26; Outlook 2030: ASML estimate; segment revenue extrapolated using '20-'26 Compound Annual Growth Rate (CAGR). Some deviations from this methodology due to expected growth profile differences across the decade

Sources of Future Growth: Green Energy

Energy transition will be one of the market drivers over the coming decades

Semiconductors are crucial in generation, storage, distribution, consumption of electrical energy

Generation

Accelerated migration to different energy mix due to environmental, scarcity and geopolitical factors¹

Green energy generators have **high-power semiconductor** content²:

Wind: ~3,000 €/MW

Solar: ~4,000 €/MW

Sources

- 1: Shell-2021 The energy transition scenarios
- 2: Infineon-August 2022: Third quarter FY2022- quarterly update
- 3: Infineon-October 2022: Automotive Division Call

xEV: all types of electric vehicles, including mild hybrid electric vehicles

Consumption

Accelerated conversion from fossil to electrical in mobility

 ~70% of car sales in 2030 will be xEV (up from ~15% in 2021)³

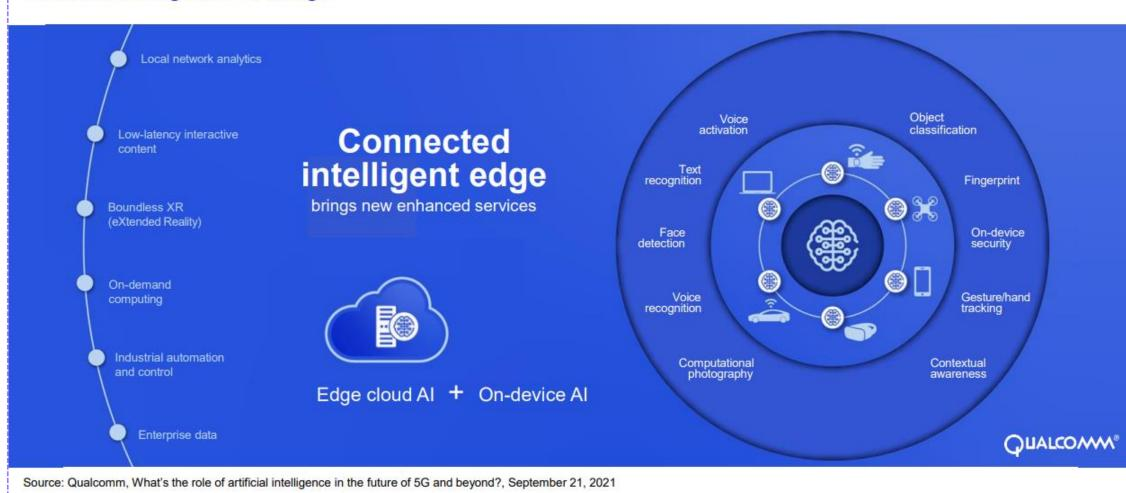
Semi content ~2X from fossil cars to EV, and ADAS is an additional driver



Sources of Future Growth: Artificial Intelligence

The connected intelligent edge delivers new and enhanced services

Artificial intelligence of things



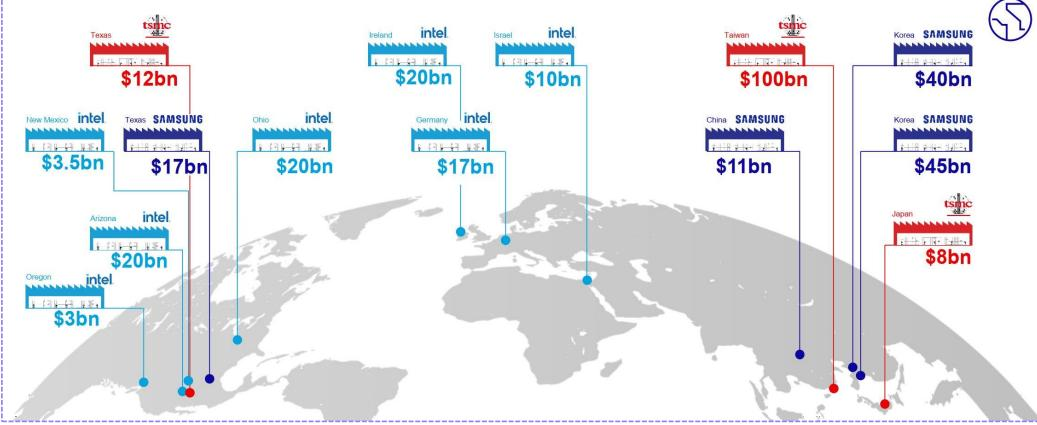


Explosion in Announced Semiconductor CapEx

Customers are investing to support these demand drivers

Top three semiconductor manufacturers announced plans to invest >\$300 billion in global capacity







CapEx Growth Boosted by New Industrial Policy

Countries push for 'technological sovereignty', fueling capex spend



CHIPS Act, FABS Act

- \$52bn
- · Investment tax credits



European CHIPS Act

\$46bn



Integrated Circuit Industry Investment Fund ("Big Fund")

- \$20.7bn Phase 1
- \$30.5bn Phase 2
- Tax breaks



Invest Taiwan Initiative

- · Tax credits
- Help securing land, water and electricity



K-Semiconductor Belt

- · Tax credits
- Aim to attract \$450bn in private investment by 2030



Specified ICT Utilization

- \$4.42bn
- Subsidies for setup costs



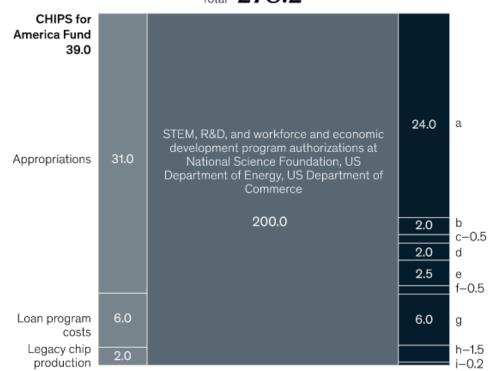
Source: "The resilience myth: Fatal flaws in the push to secure chip supply chains," Nikkei Asia, July 26, 2022

Source: ASML 2022 Investor Day Presentation. As of 11/11/2022.

The CHIPS and Science Act of 2022 directs \$280 billion in spending over the next ten years, with the bulk for scientific R&D.

CHIPS and Science Act funding for 2022-26, \$ billion

Total **278.2**



- a CHIPS advanced manufacturing tax credit
- b CHIPS for America Defense Fund
- c CHIPS for America International Technology Security and Innovation Fund
- d National Semiconductor Technology Center
- National Advanced Packaging Manufacturing Program
- f Microelectronics R&D Manufacturing USA institute
- g National Institute of Standards and Technology semiconductor programs
- h Public Wireless Supply Chain Innovation Fund
- CHIPS for America Workforce and Education Fund

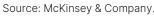
The chips are down: The United States makes 12 percent of the world's semiconductors, compared with 37 percent in the 1990s, according to US government statistics.^[1] Many US firms are dependent on chips made abroad, and the fragility of those supply chains has been laid bare over the past 18 months. Moreover, McKinsey research estimates that worldwide demand will keep growing, with semiconductors poised to become a \$1 trillion industry by the end of the decade.

Semiconductor shortages have been a key aspect of global supply chain pressures over the past 18 months.

Global Supply Chain Pressure Index, standard deviations from average value

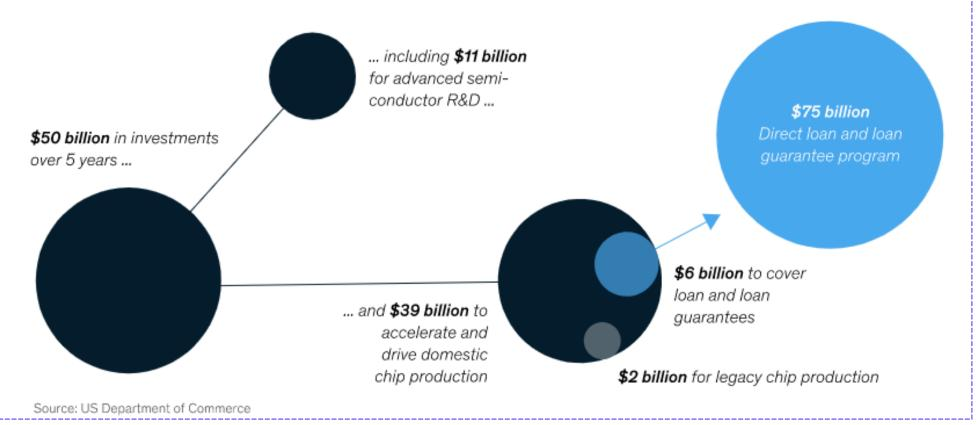
Global supply chain pressures remain pressures re

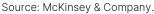
Source: Creating Helpful Incentives to Produce Semiconductors (CHIPS) and Science Act of 2022, H.R. 4346, 117th Cong. (2022)



The US Department of Commerce will oversee \$50 billion in investments to expand domestic manufacturing of mature and advanced semiconductors.

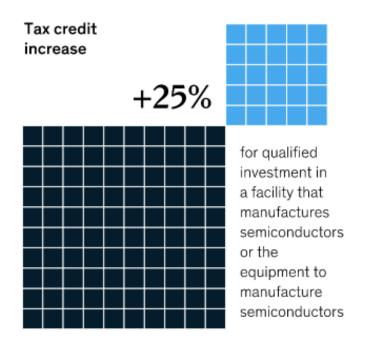
Budget to expand domestic manufacturing of mature and advanced semiconductors



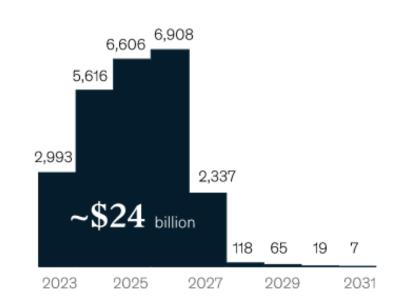


The CHIPS and Science Act establishes a semiconductor investment tax credit of approximately \$24 billion to spur private investment until January 1, 2027.

Advanced manufacturing investment tax credit



Estimated outlays of advanced manufacturing investment tax credits by US Treasury, \$ million




Source: Congress.gov; Congressional Research Service; Creating Helpful Incentives to Produce Semiconductors (CHIPS) and Science Act of 2022, H.R. 4346, 117th Cong. (2022); "Estimated budgetary effects of H.R. 4346, Divisions A and B," Congressional Budget Office; William M. (Mac) Thornberry National Defense Authorization Act for Fiscal Year 2021, Public Law 116–283

Boosting national security and 5G supply

chains: The CHIPS Act allocates \$2 billion to the US Department of Defense to fund microelectronics research, fabrication, and workforce training. An additional \$500 million goes to the US Department of State^[1] to coordinate with foreign-government partners on semiconductor supply chain security. And \$1.5 billion funds the USA Telecommunications Act of 2020, which aims to enhance competitiveness of software and hardware supply chains of open RAN (radio access network) 5G networks.

The CHIPS and Science Act will fund a national network of semiconductor technologies for the defense industrial base and investments in supply chain resilience.

Breakdown of national security funding within the Creating Helpful Incentives to Produce Semiconductors (CHIPS) and Science Act



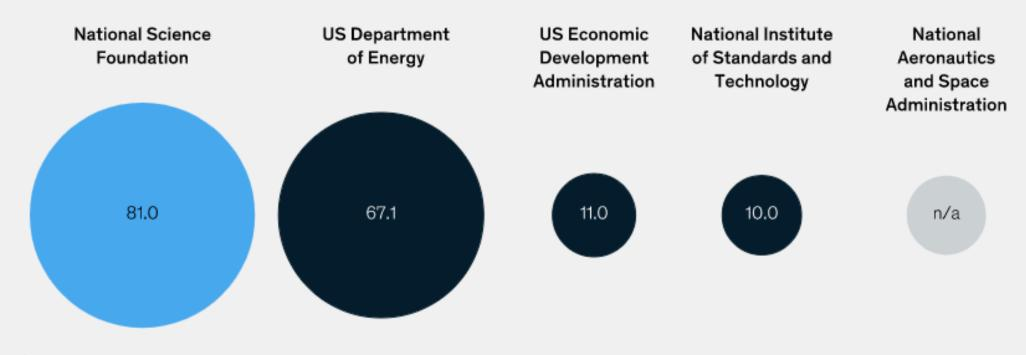
Radio access network. Source: US Department of Commerce

> McKinsey & Company

Source: McKinsey & Company.

The CHIPS and Science Act authorizes \$174 billion for investment in science, technology, engineering, and math programs, workforce development, and R&D.

CHIPS and Science Act funding 2022-27,1 \$ billion



¹Final funding levels subject to future budget appropriations by US Congress.

Source: Congress.gov; Creating Helpful Incentives to Produce Semiconductors (CHIPS) and Science Act of 2022, H.R. 4346, 117th Cong. (2022)



Source: McKinsey & Company.

US Semiconductor Policy Towards China

Biden's hugely consequential high-tech export ban on China, explained by an expert


The ban on semiconductor exports to China is one of the most important policy moves of the year — and could set off a geopolitical quake.

By Michael Bluhm | Nov 5, 2022, 8:00am EDT









An employee works on the production line of semiconductors at a factory in Huai'an, China, on September 27. | VCG/VCG via

Sources: Gartner, IDC, TechCrunch, Canalys, Silicon Angle

- 1. https://www.vox.com/world/2022/11/5/23440525/biden-administration-semiconductor-export-ban-china
- 2. https://foreignpolicy.com/2022/10/28/biden-china-semiconductors-chips/
- 3. https://www.csmonitor.com/World/Asia-Pacific/2022/1108/US-semiconductor-ban-targets-highest-of-Chinese-high-tech
- https://www.bloomberg.com/news/articles/2022-11-01/us-ban-on-americans-aiding-china-chip-firms-narrower-than-feared
- 5. https://carnegieendowment.org/2022/10/27/biden-s-unprecedented-semiconductor-bet-pub-88270

Biden Short-Circuits China

The latest U.S. moves undermine China's ability to import, manufacture, and export the semiconductors that run the world.

By Rishi Iyengar, a reporter at Foreign Policy.



U.S. President Joe Biden speaks during an event on Micron's plan to invest in chips manufacturing at the SRC Arena in Syracuse, New York,

OCTOBER 28, 2022, 11:43 AM

After four years of watching Donald Trump inflict flesh wounds on China with his ineffectual trade war, U.S. President Joe Biden appears to have found the jugular. The goal is the same, but this knife is sharper—and could set back China's tech ambitions by as much as a decade.

Nasdaq's Semiconductor Indexes

Industry-Leading Benchmarks Since 1993

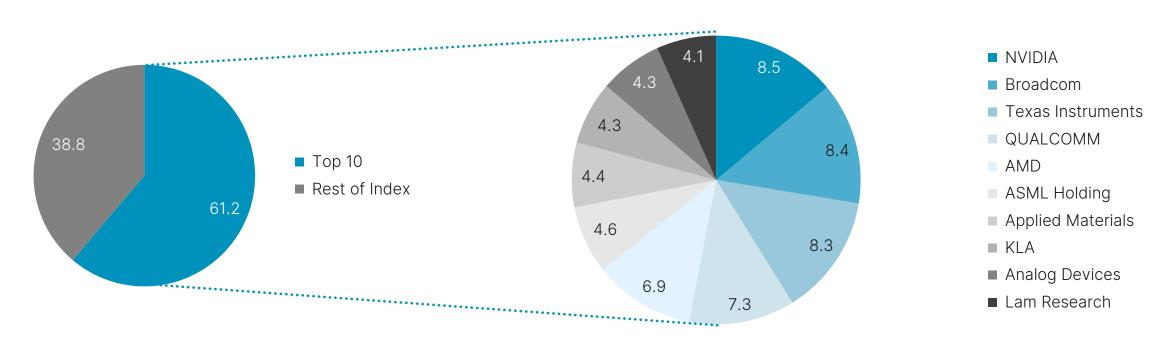


SOXTM Index Composition

The PHLX Semiconductor Sector IndexTM is designed to track the performance of the 30 largest US-listed semiconductor companies. In order to qualify for inclusion, companies must be classified under the Semiconductors Subsector or Production Technology Equipment Subsector according to the Industry Classification Benchmark (ICB). Each constituent must have a market capitalization of at least \$100 million and a six-month average daily traded volume of at least 1.5 million shares. The index is modified market capitalization-weighted, and was launched on December 1, 1993.

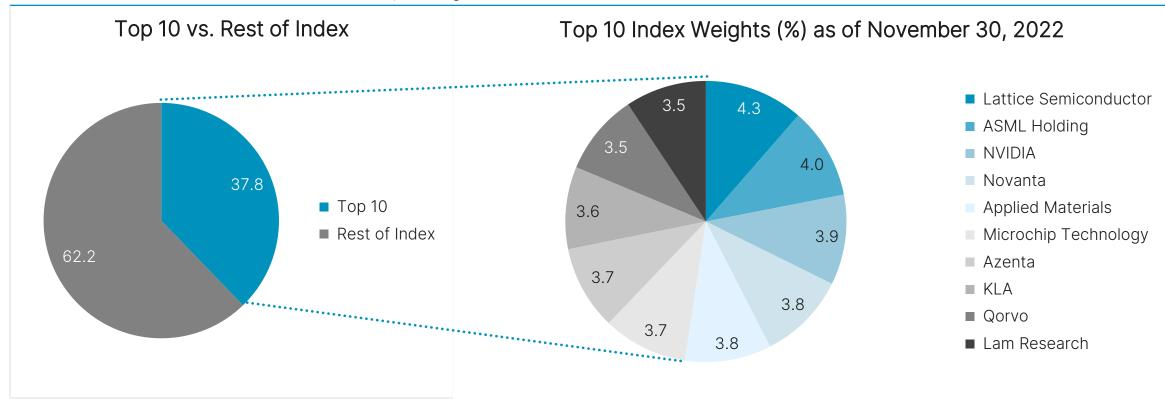


Top 10 Index Weights (%) as of November 30, 2022



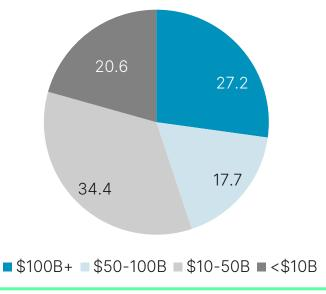
ESOXTM Index Composition

The PHLX Semiconductor Equal Weighted Index[™] is designed to track the performance of the 30 largest US-listed semiconductor companies. In order to qualify for inclusion, companies must be classified under the Semiconductors Subsector or Production Technology Equipment Subsector according to the Industry Classification Benchmark (ICB). Each constituent must have a market capitalization of at least \$100 million and a six-month average daily traded volume of at least 1.5 million shares. The index is equal-weighted, and was launched on November 9, 2021.



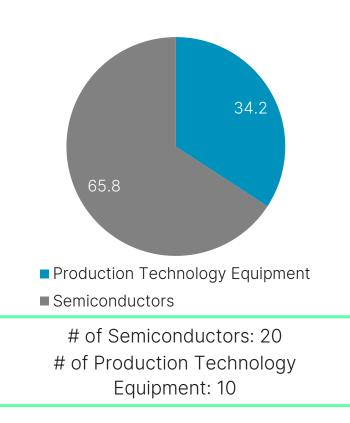
ESOXTM Market Cap/Subsector/Globality Profile

Index Weight (%) by Market Cap

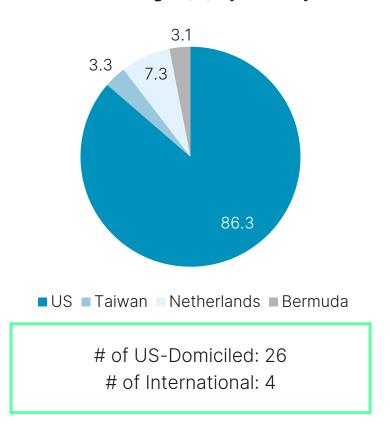


of \$50B+ Companies: 13 # of \$10-50B Companies: 11 # of <\$10B Companies: 6

Index Weight (%) by ICB Subsector



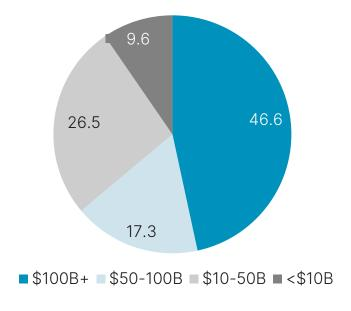
Index Weight (%) by Country





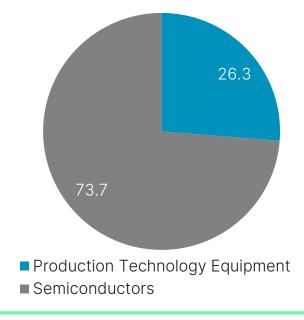
GSOXTM Market Cap/Subsector/Globality Profile

Index Weight (%) by Market Cap



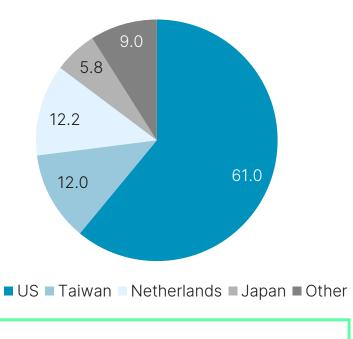
of \$50B+ Companies: 12 # of \$10-50B Companies: 20 # of <\$10B Companies: 48

Index Weight (%) by ICB Subsector



of Semiconductors: 60 # of Production Technology Equipment: 20

Index Weight (%) by Country

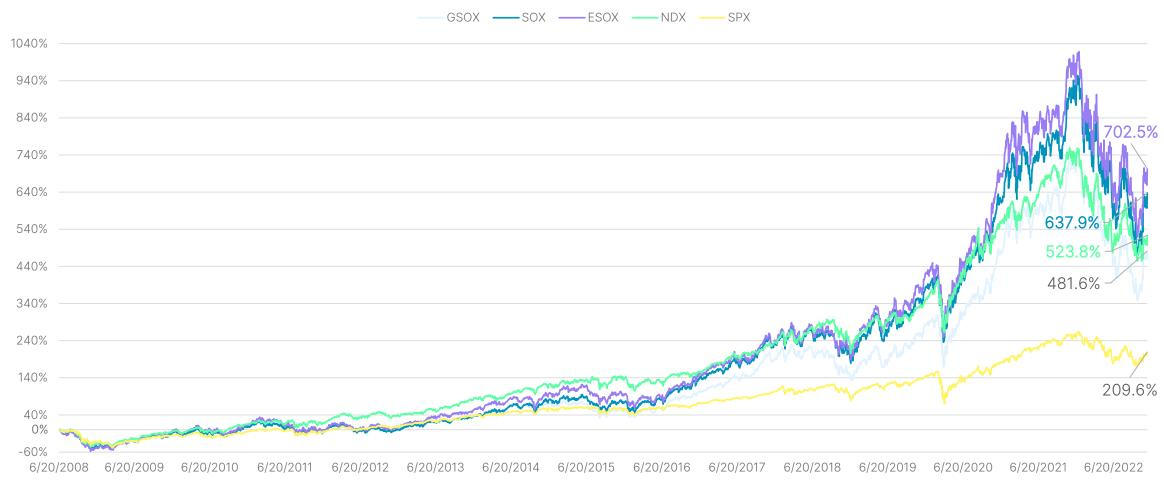


of US-Domiciled: 42 # of International: 38



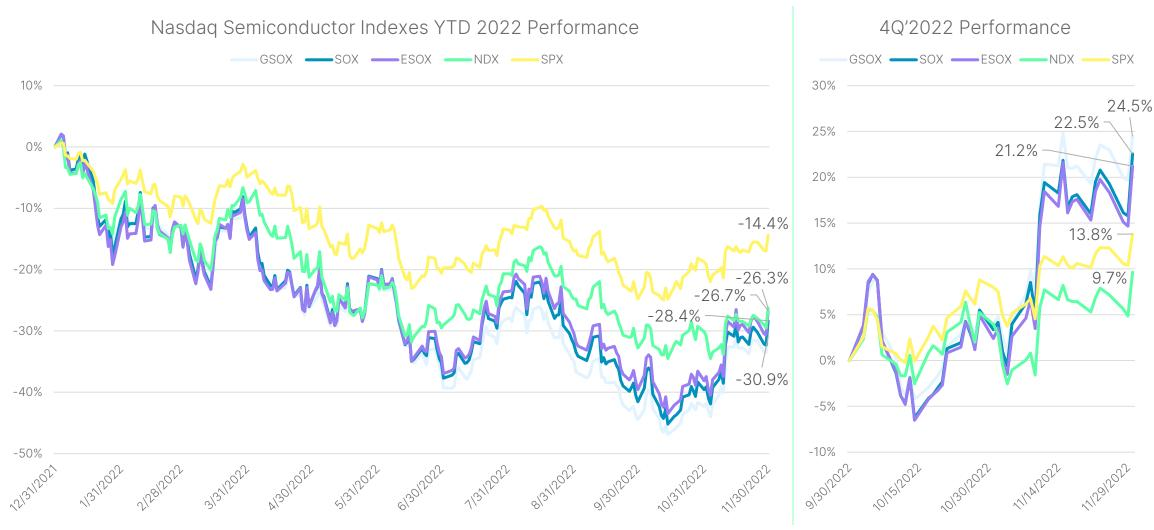
Performance Since 2008 vs. Market Benchmarks

Nasdaq Semiconductor Indexes Performance Since 2008



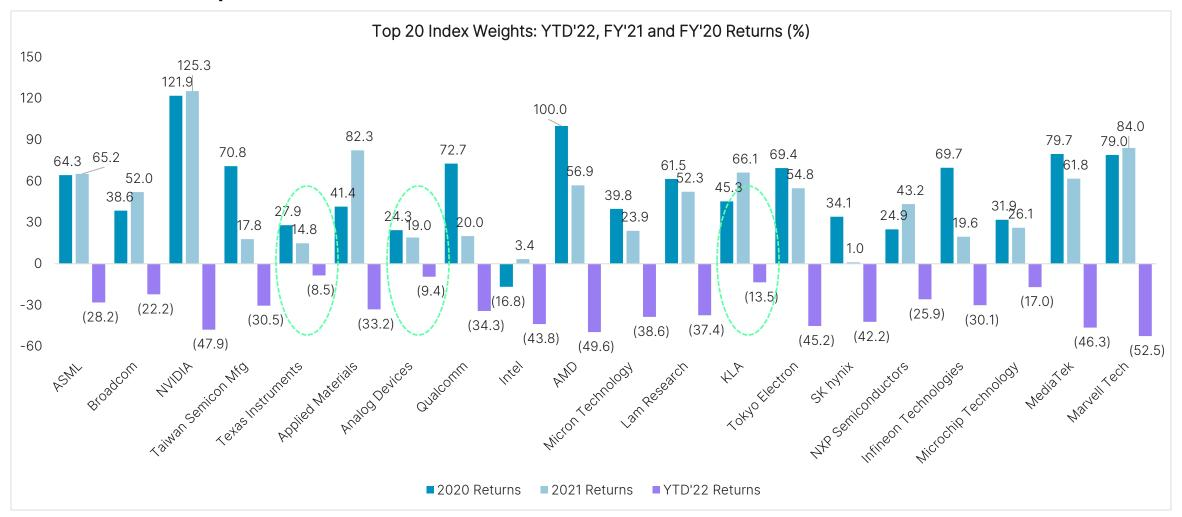


YTD'22 Semis Performance vs. Market Benchmarks





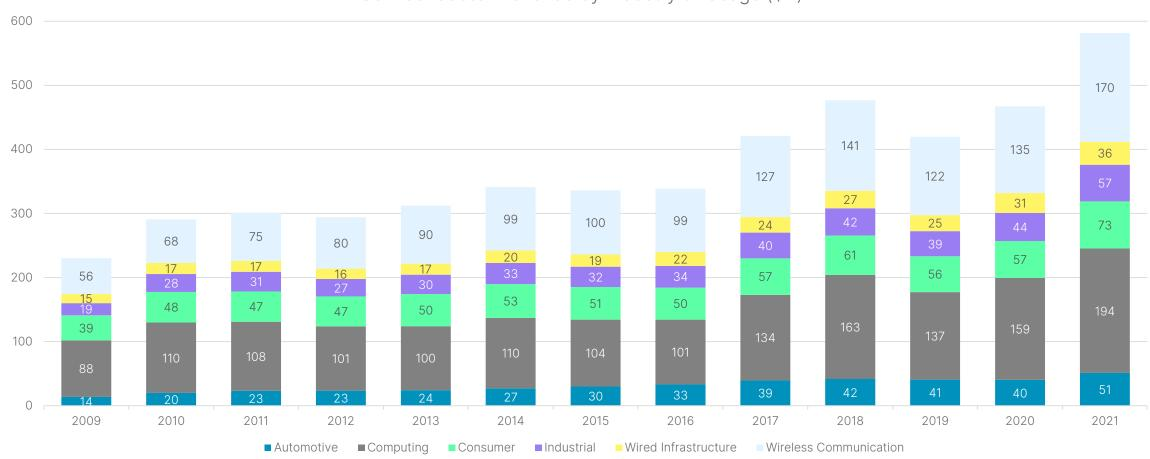
GSOX Top 20 Constituents Performance YoY





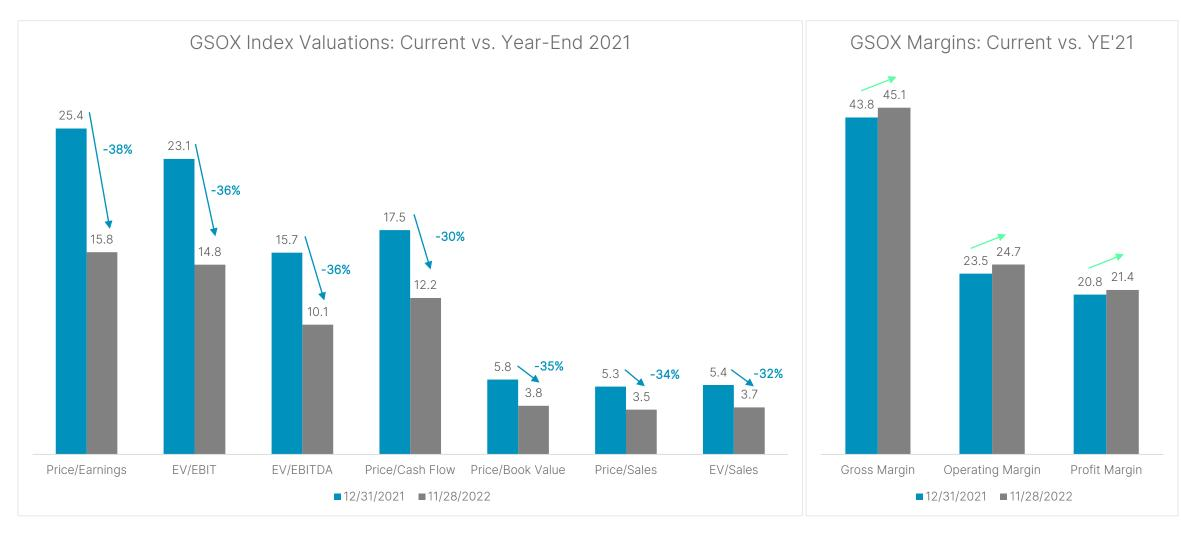
Semiconductor Fundamentals

Semiconductor Revenue by Industry of Usage (\$B)



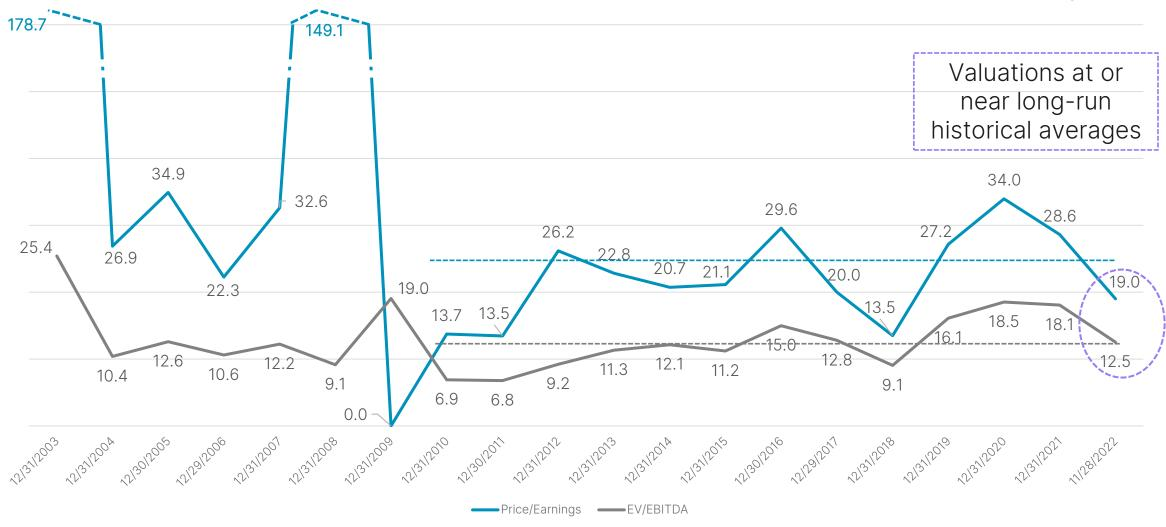


Semiconductor Fundamentals





Semi Fundamentals: SOX Index Valuation History





Semi Fundamentals: SOX Index Valuation History





Disclaimer

Nasdaq® is a registered trademark of Nasdaq, Inc. The information contained above is provided for informational and educational purposes only, and nothing contained herein should be construed as investment advice, either on behalf of a particular security or an overall investment strategy. Neither Nasdaq, Inc. nor any of its affiliates makes any recommendation to buy or sell any security or any representation about the financial condition of any company. Statements regarding Nasdaq-listed companies or Nasdaq proprietary indexes are not guarantees of future performance. Actual results may differ materially from those expressed or implied. Past performance is not indicative of future results. Investors should undertake their own due diligence and carefully evaluate companies before investing. ADVICE FROM A SECURITIES PROFESSIONAL IS STRONGLY ADVISED.

© 2022. Nasdaq, Inc. All Rights Reserved.

This content is for information purposes only and does not constitute an offer to sell or a solicitation of an offer to buy any securities. CTA does not offer or sell securities to any persons. No third party is authorized to make any recommendation with respect to any securities or any other disclosures on behalf of CTA. Please consult your financial adviser, investment professional, tax adviser or legal counsel prior to considering any investment.

This content may include or be based in part on projections, valuations, estimates and other financial data supplied by third parties, which have not been verified by CTA. This information should not be relied upon for the purpose of investing in any securities or for any other purposes without independent verification. Any information regarding projected or estimated investment returns are estimates only and should not be considered indicative of the actual results that may be realized or predictive of future performance. Past results should not be viewed as indicative of future performance.